



535-555W Bifacial Twinplus Module Series

HIGH EFFICIENCY MONO-PERC BM6-10B-G



Extraordinary Product Performance

- Up to 25% additional power yield benefited from bifacial technology
- Lower power loss in cell connection and under shading conditions
- Competitive high-temperature performance with ameliorated temperature coefficient
- Higher power generation with multi-busbar and half-cut technology

High Quality Reliability

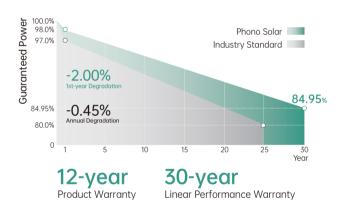
- Optimized electrical design lowers hot spot risk and operating current
- Corrosion resistance guarantees enhanced reliability in harsh environments
- Minimized Risk of microcrack and snail trail

Easy Installation

- Framed design improves mounting and racking method compatibility
- Safer and easier handling during transportation and installation

PID Resistant

• Encapsulation with Industry-leading cell processing technology and dual glass contributes to excellent anti-PID characteristic



MANAGEMENT SYSTEM CERTIFICATES

IEC 61215, IEC 61730

ISO 9001 2015 / Quality management system ISO 14001

2015 / Standards for environmental management system

ISO 45001 2018 / International standards for occupational health & safety



www.phonosolar.com / info@phonosolar.com

Electrical Typical Values												
Model	1000V	PS535M8GF-24/TH		PS540M8	PS540M8GF-24/TH		PS545M8GF-24/TH		PS550M8GF-24/TH		PS555M8GF-24/TH	
	1500V	PS535M8GFH-24/TH		PS540M8GFH-24/TH		PS545M8GFH-24/TH		PS550M8GFH-24/TH		PS555M8GFH-24/TH		
Testing Condition		STC	NOCT	STC	NOCT	STC	NOCT	STC	NOCT	STC	NOCT	
Rated Power (Pmpp)		535	403	540	407	545	411	550	414	555	418	
Rated Current (Impp)		13.04	10.52	13.11	10.58	13.18	10.63	13.25	10.69	13.32	10.75	
Rated Voltage (Vmpp)		41.03	38.32	41.19	38.47	41.35	38.62	41.51	38.77	41.67	38.92	
Short Circuit Current (Isc)		13.69	11.04	13.78	11.12	13.86	11.18	13.95	11.25	14.03	11.32	
Open Circuit Voltage (Voc)		49.31	46.75	49.45	46.88	49.60	47.02	49.74	47.15	49.89	47.30	
Module Efficiency (%)		20.71		20	20.90		21.10		21.29		21.48	
STC(Standard Testing Conditions): Irradiance 1000W/m², AM 1.5, Cell Temperature 25°C												
NOCT (Nominal Operation Cell Temperature): Irradiance 800W/m ² , Ambient Temperature 20°C , Spectra at AM1.5, Wind at 1m/s												
BSTC**												
Maximum Power (Pmax)			580		585		590		595		600	
Optimur	m Operating Curren	t (Impp)	14.14		14.21		14.27		14.34		14.40	

41.35

15.01

41.19

14.93

 Open Circuit Voltage (Voc)
 49.31
 49.45
 49.60

 **BSTC:Front Side Irradiation 1000W/m², Back Side Reflection Irradiation 135W/m², AM 1.5, Ambient Temperature 25°C

Mechanical Characteristics

Optimum Operating Voltage (Vmpp)

Short Circuit Current (Isc)

Cell Type	Monocrystalline		
Dimension (L × W × H)	Length: 2278mm (89.69 inch) Width: 1134mm (44.65 inch) Height: 30mm (1.18 inch)		
Weight	32.0kg (70.54 lbs)		
Glass	2.0mm/2.0mm toughened glass		
Frame	Anodized Aluminium Alloy		
Cable (Including Connector)	4mm ² (IEC), (+): 450mm,(-): 250mm or Customized Length		
Junction Box	IP 68 Rated		

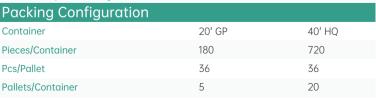
41.03

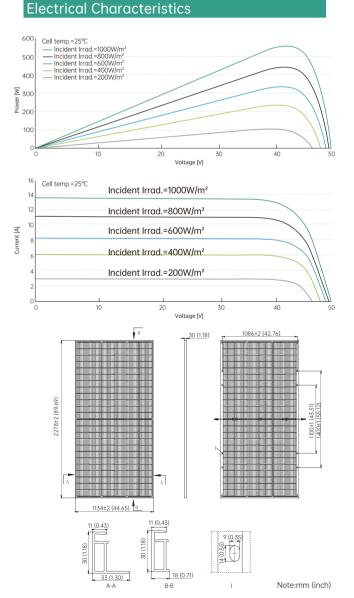
14.84

Junction Box

Temperature	Ratings

r ann por a car o r cartingo	
Voltage Temperature Coefficient	-0.26%/°C
Current Temperature Coefficient	+0.042%/°C
Power Temperature Coefficient	-0.33%/°C
Power Tolerance	0~+3%
NOCT	45±2°C
Bifaciality	70±5%
Absolute Maximum Rating	
Operating Temperature	From -40 to + 85°C
Hail Diameter @ 80km/h	Up to 25mm
Front Side Maximum Static Loading	5400Pa
Rear Side Maximum Static Loading	2400Pa
Maximum Series Fuse Rating	30A
PV Module Classification	II
Fire Rating (IEC61730)	С
Maximum System Voltage	DC 1000V/1500V
Packing Configuration	





41.51

15.10

49.74

41.67

15.17

49.89



PHONO SOLAR TECHNOLOGY CO., LTD. reserves the right to make necessary adjustments to the information described herein at any time without further notice. The specifications and certificates contained in this datasheet may deviate slightly from our actual products due to the on-going innovation and product enhancement. Please be sure to use the most recent version of data.